

M12 male 0° / M12 female 0° A-cod. AIDA

PUR 5x0.34 ye UL/CSA+drag ch. 2m

AIDA conform

Male straight - female straight

M12 - M12, 5-pole

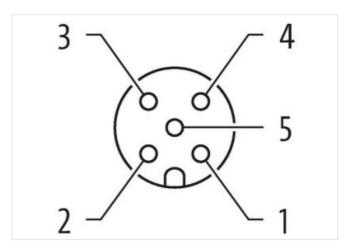
Plastic housings with good resistance against chemicals and oils.

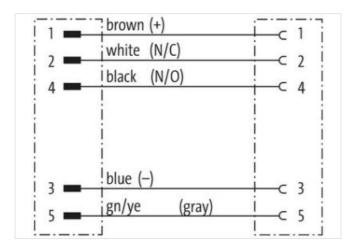
The resistance to aggressive media should be individually tested for your application. Further details on request. Further cable lengths on request.

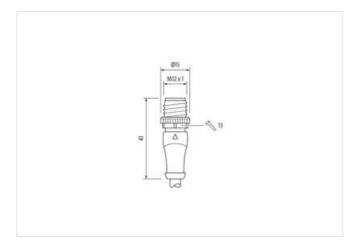
Link to Product

Illustration



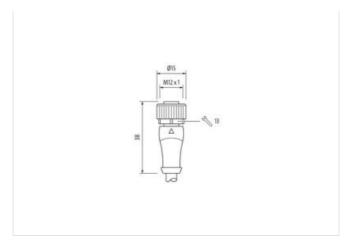


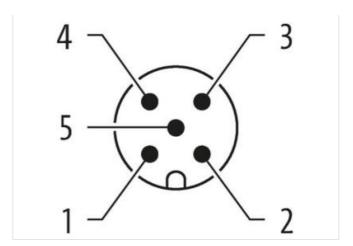






stay connected





Product may differ from Image





Cable length	2 m
Side 1	
Tightening torque	0,6 Nm
Mounting method	inserted, screwed
Family construction form	M12
Thread	M12 x 1
suitable for corrugated tube (internal Ø)	10 mm
Cable outlet	straight
Coding	A
No. of poles	5
Width across flats	SW13
Degree of protection (EN IEC 60529)	IP65, IP66K, IP67
Side 2	
Tightening torque	0,6 Nm
Mounting method	inserted, screwed
Family construction form	M12
Thread	M12 x 1
suitable for corrugated tube (internal Ø)	10 mm
Cable outlet	straight
Coding	A
No. of poles	5
Width across flats	SW13
Degree of protection (EN IEC 60529)	IP65, IP66K, IP67
Commercial data	
ECLASS-6.0	27279218
ECLASS-6.1	27279218
ECLASS-7.0	27279218
ECLASS-8.0	27279218
ECLASS-9.0	27060311
ECLASS-10.1	27060311
ECLASS-11.1	27060311
ECLASS-12.0	27060311



stay connected

coattons tariff number 6544890 7Procession unit 404897483088 7Procession unit 5 1 Flectrical data Supply Corrains voltage AC max. 125 Y Operating voltage AC (UL-lated) 30 Y Operating voltage AC (UL-lated) 40 Y Operating voltage AC (UL-lated) 40 Y Operating voltage AC (UL-lated) 50 Y Operating	ETIM-5.0	EC001855
Carbon C		
Electrical Idaal Supply		
Persistant data Supply		
Operating voltage AC max. 125 V Operating voltage DC max. 125 V Operating voltage DC max. 125 V Operating voltage DC (UL-island) 30 V Operating voltage DC (UL-island) 30 V Current operating per contact max. 4 A Device protection [Electrical ************************************		
Operating voltage DC max 125 V Operating voltage AC (UL-isted) 30 V Operating voltage AC (UL-isted) 30 V Operating voltage AC (UL-isted) 30 V Operating voltage (DUL-isted) 30 V Operating voltage (DUL-isted) 30 V Operating voltage (DUL-isted) Operating voltage Operation (Dul-isted) Operating voltage (DUL-isted) Operating voltage Operating vo		100
Operating voltage DC (UL-isted) 30 V Current operating per contact max. 4 A Device protection Electrical Additional condition protection degree inserted, screwed Pollution Degree 3 Rated surge voltage 1,5 kV Material group (EC 60664-1) 1 Mechanical data Material data Material data Coating locking Nickeled Coating Mechanical data Munting data Mechanical data Munting data Munting method Inserted, screwed, Shaking protection Environmental characteristics Climatic Poperating temperature max. 85 °C Additional condition temperature max. 85 °C Additional condition temperature range depending on cable quality Important installation notes Note on strain relief Protect the connectors by suitable measures from mechanical loads, e.g. by the usage of cable ties. Attention: Observe the pormissible bending fracts when laying cables, as the IP protection class can be endingered by excessive bending forces. Conformity Product standard DIN EN 61076-2-101 (M12) Installation Cable Cable identification 25 kines around Core filler twisted Filler yes Material good 41,8 gm Material good 41,8 gm Material good 41,8 gm Material good 43,8 gm Material good 45,8 km Material go	<u> </u>	
Operating voltage DC (UL-listeds) 30 V Current operating per contact max. 4 A Additional condition protection degree insented, screwed Pollution Degree 3 Rated surge voltage 1,5 kV Material group (EC 60664-1) I Mechanical data Material data Coating looking Nickeind Looking material Zinc die-casting Mechanical data Mounting data Mounting method Insented, screwed, Shaking protection Environmental characteristics Climatic Operating temperature max. 25 °C Operating temperature max. 85 °C Additional condition temperature range depending on cable quality Important Installation notes Note on strain relied Protect the connectors by suitable measures from mechanical loads, a.g. by the usage of cable lies. Alterion: Cobserve the permissible bending radii when laying cables, as the IP protection class can be endangered by excessive bending forces. Conformity Product standard DIN EN 61076-2-101 (M12) Installation Cable Cable (Color Yellor (Color		
Current operating per contact max. Device protection Electrical Additional condition protection degree inserted, screwed Pollution Degree 3 Raled surge voltage 1,5 kW Material group (IEC 60664-1) I Mechanical data Material data Coating locking Nickeled Locking material 2 Zinc die-casting Mechanical data Mounting data Munuting method inserted, screwed, Shaking protection Environmental characteristics Climatic Poperating temperature min. 25 °C Operating temperature max. 85 °C Additional condition temperature range depending on cable quality Important installation notes Note on strain relief Protect the connectors by suitable measures from mechanical loads, e.g. by the usage of cable tess. Attention: Chosene the permissible bending radii when laying cables, as the IP protection class can be endangered by excessive bending forces. Conformity Product standard DIN EN 61076-2-101 (M12) Installation Cable Cable identification Gable identification Gable identification Gable identification Gable identification Gable identification Gable identification Fillier yos Wire arrangement Cable weigh 41,8 g/m Meterial jacket PUR Shore hardness jacket PUR Material spicket PUR Meterial gacket) At mm Tolerance outer diameter (sheath) \$5 % Material miculation \$7 \times 5 \times 600 Couter diameter fieldention (sheath) \$7 \times 5 \times 600 Couter diameter (sheath) \$7 \times 5 \times 600 Couter diameter tolerance core insulation 70 \times 5 \times 600 Fillier Couter diameter tolerance core insulation 70 \times 5 \times 600 Fillier Couter diameter tolerance core insulation 70 \times 5 \times 600 Fillier Couter diameter tolerance core insulation 70 \times 5 \times 600 Fillier Couter diameter tolerance core insulation 70 \times 5 \times 600 Fillier Couter diameter tolerance core insulation 70 \times 5 \times 600 Fillier Fillier Couter diameter tolerance core insulation 70 \times 5 \times 600 Fillier Fillier Fillier Fillier Fillier Fillier Fillier Fillier		
Device protection Electrical Additional condition protection degree inserted, screwed Pollution Degree 3 Reted surge voltage 1,5 kV Material group (EC 60664-1) Mechanical data Material data V Conting locking Nickeled Locking material Zinc de-casting Mechanical data Mounting data Winderland of the Commental Co		
Additional condition protection degree inserted, screwed Pollution Degree 3 Rated surge votage 1,5 kV Material group (IEC 60664-1) I Mechanical data Material data Coating looking Nickeled Looking material Zinc die-casting Mechanical data Mounting data Mounting method inserted, screwed, Shaking protection Environmental characteristics Climatic Operating temperature min.		4 A
Pollution Degree 3 Rated surge voltage 1,5 kV Makerial group (IEC 60664-1) 1 Mechanical data Material data Coating looking Nickeled Looking makerial Zinc die-casting Mechanical data Mounting data Munding method inserties Climatic Correcting lamperature min. 25 °C Operating lemperature min. 45 °C Operating lemperature range depending on cable quality Maportant installation notes Note on strain relief Protect the connectors by suitable measures from mechanical loads, e.g. by the usage of cable ties. Attention: Observe the permissible bending radiu when laying cables, as the IP protection class can be endangered by excessive bending forces. Conformity Product standard DIN En 61076-2-101 (M12) Installation Cable Instal	Device protection Electrical	
Rated surge voltage 1,5 kV Material group (IEC 60664-1) I Mechanical data Material data Mechanical data Material data Coaling locking Nickaled Locking material Zinc disc assing Mechanical data Mounting data data Mountin	Additional condition protection degree	·
Mechanical data Material data Coating locking Nickoled Locking material Zinc die- casting Mechanical data Mounting data Mounting method inserted, screwed, Shaking protection Environmental characteristics Climatic Coperating temperature min.		3
Mechanical data Material data Nickeled Coating locking Nickeled Locking material Zinc die-casting Mechanical data Mounting data Inserted, screwed, Shaking protection Environmental characteristics Climatic Coperating temperature min. -25 °C Operating temperature max. 85 °C Operating temperature max. 85 °C Additional condition temperature range depending on cable quality Important installation notes Protect the connectors by suitable measures from mechanical loads, e.g. by the usage of cable ties. Note on strain relief Protect the connectors by suitable measures from mechanical loads, e.g. by the usage of cable ties. Note on bending radius Attention: Observe the permissible bending radii when laying cables, as the IP protection class can be endangered by exosessive bending forces. Conformity Installation Cable Conformity Product standard DIN EN 61076-2-101 (M12) Installation Cable Conformity 3 Cable (entitication) Q55 Cable (entitication) Q55 Cable (entitication) Q5 Type of Cartificate CURB Amount stranding		1,5 kV
Coating locking material Nickeled Mechanical data Mounting data Mechanical data Mounting data Mounting methol inserted, screwed, Shaking protection Environmental characteristics Climatic Coperating temperature min. -25 °C Operating temperature max. 85 °C Additional condition temperature range depending on cable quality Important installation notes Vote on strain relief Protect the connectors by suitable measures from mechanical loads, e.g. by the usage of cable ties. Note on bending radius Attention: Observe the permissible bending radii when laying cables, as the IP protection class can be endangered by excessive bending forces. Conformity Product standard DIN EN 61076-2-101 (M12) Installation Cable Cable identification 035 Cable identification 035 3 Gable Type 3 3 Jacket Color yellow 4 Type of Certificate culture Culture Wire arrangement brown, black, blue, white, green-yellow Cable weight 41.8 g/m Material jacket PUR Freedom from ingredients (jacket) 4,8 mm	Material group (IEC 60664-1)	I
Locking material Zinc die-casting	Mechanical data Material data	
Mechanical data Mounting method inserted, screwed, Shaking protection Environmental characteristics Climatic Operating temperature min. 25 °C Operating temperature man. depending on cable quality Important installation notes Note on strain relief Protect the connectors by suitable measures from mechanical loads, e.g. by the usage of cable ties. Note on bending radius Attention: Observe the permissible bending radii when laying cables, as the IP protection class can be endangered by excessive bending forces. Conformity Product standard DIN EN 61076-2-101 (M12) Installation Cable Cable identification O35 Cable Type 3 Lacket Color yellow Type of Certificate UPRus Amount stranding 1 Stranding 5 wires around Core filler twisted Filler yes wire arrangement brown, black, blue, white, green-yellow Cable weight 41,8 g/m Material jacket PUR Shore hardness jacket 90.5 Shore A Freedom from ingredients (jacket) lead-free, cadmium-free, CFC-free, halogen-free, silicone-free Outer-diameter (jacket) 4.8 mm Material jacket PP Amount wires 5 Outer diameter insulation 1,25 mm Outer diameter insulation 70 ± 5 Shore D	Coating locking	Nickeled
Mounting method inserted, screwed, Shaking protection Fivironmental characteristics Climatic Operating temperature min25 °C Operating temperature max. 85 °C Additional condition temperature range depending on cable quality Important installation notes Viole on strain relief Protect the connectors by suitable measures from mechanical loads, e.g. by the usage of cable ties. Attention: Observe the permissible bending radii when laying cables, as the IP protection class can be endangered by excessive bending forces. Conformity Product standard DIN EN 61076-2-101 (M12) Installation Cable Cable identification	Locking material	Zinc die-casting
Environmental characteristics Climatic Operating temperature min	Mechanical data Mounting data	
Operating temperature min. Operating temperature max. 85 °C Additional condition temperature max. depending on cable quality Important installation notes Note on strain relief Protect the connectors by suitable measures from mechanical loads, e.g. by the usage of cable ties. Attention: Observe the permissible bending radii when laying cables, as the IP protection class can be endangered by excessive bending forces. Conformity Product standard DIN EN 61076-2-101 (M12) Installation Cable Cable identification O35 Cable Type 3 Jacket Color yellow Type of Certificate CURus Amount stranding 1 Stranding 5 wires around Core filler twisted Filler yes wire arrangement Drown, black, blue, white, green-yellow Cable weight At1,8 g/m Material jacket PUR Shore hardness jacket Discherce, cadmium-free, CFC-free, halogen-free, silicone-free Outer-diameter (skeath) E 5 % Material wire insulation PP Amount wires 5 Couter diameter (skeath) 1,25 mm Outer diameter insulation 1,25 mm Couter diameter insulation 1,25 mm Couter diameter insulation 2,25 Shore a Shore hardness wire insulation 5,25 Shore a Shore hardness wire insulation 7,0 ± 5 Shore D	Mounting method	inserted, screwed, Shaking protection
Operating temperature max. 85 °C Additional condition temperature range depending on cable quality Important installation notes Note on strain relief Protect the connectors by suitable measures from mechanical loads, e.g. by the usage of cable ties. Attention: Observe the permissible bending radii when laying cables, as the IP protection class can be endangered by excessive bending forces. Conformity Product standard DIN EN 61076-2-101 (M12) Installation Cable Cable identification 035 Cable Type 3 Jacket Color yellow Type of Certificate cURus Amount stranding 1 Stranding 5 wires around Core filler twisted Filler yes wire arrangement brown, black, blue, white, green-yellow Cable weigth 41,8 g/m Material jacket PUR Freedom from ingredients (jacket) lead-free, cadmium-free, CFC-free, halogen-free, silicone-free Outer-diameter (jacket) 4,8 mm Tolerance outer diameter (sheath) ± 5 % Material wire insulation PP Amount wires 5 Couter diameter insulation 1,25 mm Outer diameter tolerance core insulation 5,0 ± 5 Shore D	Environmental characteristics Climatic	
Additional condition temperature range depending on cable quality Important installation notes Note on strain relief Protect the connectors by suitable measures from mechanical loads, e.g. by the usage of cable ties. Note on bending radius Attention: Observe the permissible bending radii when laying cables, as the IP protection class can be endangered by excessive bending forces. Conformity Product standard DIN EN 61076-2-101 (M12) Installation Cable Cable identification 035 Cable Type 3 Jaucket Color yellow Type of Certificate cURus Amount stranding 1 Stranding 5 wires around Core filler twisted Filler yes wire arrangement brown, black, blue, white, green-yellow Cable weighh 41,8 g/m Material jacket PUR Shore hardness jacket 4,8 mm Toler-diameter (jacket) 4,8 mm Toler-diameter (jacket) 4,8 mm Tolerance outer diameter (sheath) ± 5 % Material wire insulation PP Amount wires 5 Couter diameter insulation 1,25 mm Outer diameter insulation 70 ± 5 Shore D	Operating temperature min.	-25 °C
Additional condition temperature range depending on cable quality Important installation notes Note on strain relief Protect the connectors by suitable measures from mechanical loads, e.g. by the usage of cable ties. Note on bending radius Attention: Observe the permissible bending radii when laying cables, as the IP protection class can be endangered by excessive bending forces. Conformity Product standard DIN EN 61076-2-101 (M12) Installation Cable Cable identification 035 Cable Type 3 Jaucket Color yellow Type of Certificate cURus Amount stranding 1 Stranding 5 wires around Core filler twisted Filler yes wire arrangement brown, black, blue, white, green-yellow Cable weighh 41,8 g/m Material jacket PUR Shore hardness jacket 4,8 mm Toler-diameter (jacket) 4,8 mm Toler-diameter (jacket) 4,8 mm Tolerance outer diameter (sheath) ± 5 % Material wire insulation PP Amount wires 5 Couter diameter insulation 1,25 mm Outer diameter insulation 70 ± 5 Shore D	Operating temperature max.	85 °C
Important installation notes Note on strain relief Protect the connectors by suitable measures from mechanical loads, e.g. by the usage of cable ties. Atention: Observe the permissible bending radii when laying cables, as the IP protection class can be endangered by excessive bending forces. Conformity Product standard DIN EN 61076-2-101 (M12) Installation Cable Cable identification 035 Cable Type 3 Jacket Color yellow Type of Certificate cURUs Amount stranding 1 Stranding 5 wires around Core filler twisted Filler yes wire arrangement brown, black, blue, white, green-yellow Cable weigth 41.8 g/m Material jacket 90 ± 5 Shore A Freedom from ingredients (jacket) lead-free, cadmium-free, CFC-free, halogen-free, silicone-free Outer-diameter (jacket) 4.8 mm Tolerance outer diameter (sheath) ± 5 % Material wire insulation PP Amount wires 5 Outer diameter insulation 1,25 mm Outer diameter tolerance core insulation 570 ± 5 Shore D	Additional condition temperature range	depending on cable quality
Attention: Observe the permissible bending radii when laying cables, as the IP protection class can be endangered by excessive bending forces. Conformity Product standard DIN EN 61076-2-101 (M12) Installation Cable Cable identification 035 Cable Type 3 Jacket Color yellow Type of Certificate cURus Amount stranding 1 Stranding 5 wires around Core filler twisted Filler yes wire arrangement brown, black, blue, white, green-yellow Cable weight 41,8 g/m Material jacket 90±5 Shore A Freedom from ingredients (jacket) 90±5 Shore A Freedom from ingredients (jacket) 4,8 mm Tolerance outer diameter (sheath) ± 5 % Material wire insulation PP Amount wires 5 Outer diameter insulation 1,25 mm Outer diameter tolerance core insulation 70±5 Shore D	Important installation notes	
Attention: Observe the permissible bending radii when laying cables, as the IP protection class can be endangered by excessive bending forces. Conformity Product standard DIN EN 61076-2-101 (M12) Installation Cable Cable identification 035 Cable Type 3 Jacket Color yellow Type of Certificate cURus Amount stranding 1 Stranding 5 wires around Core filler twisted Filler yes wire arrangement brown, black, blue, white, green-yellow Cable weight 41,8 g/m Material jacket 90±5 Shore A Freedom from ingredients (jacket) 90±5 Shore A Freedom from ingredients (jacket) 4,8 mm Tolerance outer diameter (sheath) ± 5 % Material wire insulation PP Amount wires 5 Outer diameter insulation 1,25 mm Outer diameter tolerance core insulation 70±5 Shore D	Note on strain relief	Protect the connectors by suitable measures from mechanical loads, e.g. by the usage of cable ties
Product standard DIN EN 61076-2-101 (M12) Installation Cable Cable identification 035 Cable identification 035 Cable Type 3 Jacket Color yellow Type of Certificate cURus Amount stranding 1 Stranding 5 wires around Core filler twisted Filler yes wire arrangement brown, black, blue, white, green-yellow Cable weigth 41,8 g/m Material jacket PUR Shore hardness jacket 90 ± 5 Shore A Freedom from ingredients (jacket) lead-free, cadmium-free, CFC-free, halogen-free, silicone-free Outer-diameter (jacket) ± 5 % Material wire insulation PP Amount wires 5 Outer diameter insulation 1,25 mm Outer diameter tolerance core insulation ± 5 % Shore hardness wire insulation 70 ± 5 Shore D	Note on bending radius	Attention: Observe the permissible bending radii when laying cables, as the IP protection class can be
Cable identification 035 Cable Type 3 Jacket Color yellow Type of Certificate cURus Amount stranding 1 Stranding 5 wires around Core filler twisted Filler yes wire arrangement brown, black, blue, white, green-yellow Cable weigth 41,8 g/m Material jacket PUR Shore hardness jacket 90 ± 5 Shore A Freedom from ingredients (jacket) 4,8 mm Cuter-diameter (jacket) 4,8 mm Amount wires 5 Outer diameter insulation PP Amount wires 5 Outer diameter insulation 1,25 mm Outer diameter tolerance core insulation 70 ± 5 Shore D	Conformity	
Installation Cable Cable identification 035 Cable Type 3 Jacket Color yellow Type of Certificate cURus Amount stranding 1 Stranding 5 wires around Core filler twisted Filler yes wire arrangement brown, black, blue, white, green-yellow Cable weigth 41,8 g/m Material jacket PUR Shore hardness jacket 90 ± 5 Shore A Freedom from ingredients (jacket) lead-free, cadmium-free, CFC-free, halogen-free, silicone-free Outer-diameter (jacket) 4,8 mm Tolerance outer diameter (sheath) ± 5 % Material wire insulation PP Amount wires 5 Outer diameter insulation 1,25 mm Outer diameter tolerance core insulation ± 5 % Shore hardness wire insulation 70 ± 5 Shore D	Product standard	DIN EN 61076-2-101 (M12)
Cable identification 035 Cable Type 3 Jacket Color yellow Type of Certificate cURus Amount stranding 1 Stranding 5 wires around Core filler twisted Filler yes wire arrangement brown, black, blue, white, green-yellow Cable weigth 41,8 g/m Material jacket PUR Shore hardness jacket 90 ± 5 Shore A Freedom from ingredients (jacket) lead-free, cadmium-free, CFC-free, halogen-free, silicone-free Outer-diameter (jacket) 4,8 mm Tolerance outer diameter (sheath) ± 5 % Material wire insulation PP Amount wires 5 Outer diameter insulation 1,25 mm Outer diameter tolerance core insulation ± 5 % Shore hardness wire insulation 70 ± 5 Shore D	Installation Cable	
Cable Type 3 Jacket Color yellow Type of Certificate cURus Amount stranding 1 Stranding 5 wires around Core filler twisted Filler yes wire arrangement brown, black, blue, white, green-yellow Cable weigth 41,8 g/m Material jacket PUR Shore hardness jacket 90 ± 5 Shore A Freedom from ingredients (jacket) lead-free, cadmium-free, CFC-free, halogen-free, silicone-free Outer-diameter (jacket) 4,8 mm Tolerance outer diameter (sheath) ± 5 % Material wire insulation PP Amount wires 5 Outer diameter insulation 1,25 mm Outer diameter tolerance core insulation ± 5 % Shore hardness wire insulation 70 ± 5 Shore D	·	035
Jacket ColoryellowType of CertificatecURusAmount stranding1Stranding5 wires around Core filler twistedFilleryeswire arrangementbrown, black, blue, white, green-yellowCable weigth41,8 g/mMaterial jacketPURShore hardness jacket90 ± 5 Shore AFreedom from ingredients (jacket)lead-free, cadmium-free, CFC-free, halogen-free, silicone-freeOuter-diameter (jacket)4,8 mmTolerance outer diameter (sheath)± 5 %Material wire insulationPPAmount wires5Outer diameter insulation1,25 mmOuter diameter tolerance core insulation± 5 %Shore hardness wire insulation70 ± 5 Shore D		
Type of Certificate cURus Amount stranding 1 Stranding 5 wires around Core filler twisted Filler yes wire arrangement brown, black, blue, white, green-yellow Cable weigth 41,8 g/m Material jacket PUR Shore hardness jacket 90 ± 5 Shore A Freedom from ingredients (jacket) lead-free, cadmium-free, CFC-free, halogen-free, silicone-free Outer-diameter (jacket) 4,8 mm Tolerance outer diameter (sheath) ± 5 % Material wire insulation PP Amount wires 5 Outer diameter insulation 1,25 mm Outer diameter tolerance core insulation ± 5 % Shore hardness wire insulation 70 ± 5 Shore D		
Amount stranding 1 Stranding 5 wires around Core filler twisted Filler yes wire arrangement brown, black, blue, white, green-yellow Cable weigth 41,8 g/m Material jacket PUR Shore hardness jacket 90 ± 5 Shore A Freedom from ingredients (jacket) lead-free, cadmium-free, CFC-free, halogen-free, silicone-free Outer-diameter (jacket) 4,8 mm Tolerance outer diameter (sheath) ± 5 % Material wire insulation PP Amount wires 5 Outer diameter insulation 1,25 mm Outer diameter tolerance core insulation ± 5 % Shore hardness wire insulation 70 ± 5 Shore D		
Stranding 5 wires around Core filler twisted Filler yes wire arrangement brown, black, blue, white, green-yellow Cable weigth 41,8 g/m Material jacket PUR Shore hardness jacket 90 ± 5 Shore A Freedom from ingredients (jacket) lead-free, cadmium-free, CFC-free, halogen-free Outer-diameter (jacket) 4,8 mm Tolerance outer diameter (sheath) ± 5 % Material wire insulation PP Amount wires 5 Outer diameter insulation 1,25 mm Outer diameter tolerance core insulation ± 5 % Shore hardness wire insulation 70 ± 5 Shore D		
Filler yes wire arrangement brown, black, blue, white, green-yellow Cable weigth 41,8 g/m Material jacket PUR Shore hardness jacket 90 ± 5 Shore A Freedom from ingredients (jacket) lead-free, cadmium-free, CFC-free, halogen-free, silicone-free Outer-diameter (jacket) 4,8 mm Tolerance outer diameter (sheath) ± 5 % Material wire insulation PP Amount wires 5 Outer diameter insulation 1,25 mm Outer diameter tolerance core insulation ± 5 % Shore hardness wire insulation 70 ± 5 Shore D		
brown, black, blue, white, green-yellow Cable weigth 41,8 g/m Material jacket PUR Shore hardness jacket 90 ± 5 Shore A Freedom from ingredients (jacket) lead-free, cadmium-free, CFC-free, halogen-free, silicone-free Outer-diameter (jacket) 4,8 mm Tolerance outer diameter (sheath) ± 5 % Material wire insulation PP Amount wires 5 Outer diameter insulation 1,25 mm Outer diameter tolerance core insulation ± 5 % Shore hardness wire insulation 70 ± 5 Shore D		
Cable weigth 41,8 g/m Material jacket PUR Shore hardness jacket 90 ± 5 Shore A Freedom from ingredients (jacket) lead-free, cadmium-free, CFC-free, halogen-free, silicone-free Outer-diameter (jacket) 4,8 mm Tolerance outer diameter (sheath) ± 5 % Material wire insulation PP Amount wires 5 Outer diameter insulation 1,25 mm Outer diameter tolerance core insulation ± 5 % Shore hardness wire insulation 70 ± 5 Shore D		-
Material jacket PUR Shore hardness jacket 90 ± 5 Shore A Freedom from ingredients (jacket) lead-free, cadmium-free, CFC-free, halogen-free, silicone-free Outer-diameter (jacket) 4,8 mm Tolerance outer diameter (sheath) ± 5 % Material wire insulation PP Amount wires 5 Outer diameter insulation 1,25 mm Outer diameter tolerance core insulation ± 5 % Shore hardness wire insulation 70 ± 5 Shore D		
Shore hardness jacket 90 ± 5 Shore A Freedom from ingredients (jacket) lead-free, cadmium-free, CFC-free, halogen-free, silicone-free Outer-diameter (jacket) 4,8 mm Tolerance outer diameter (sheath) ± 5 % Material wire insulation PP Amount wires 5 Outer diameter insulation 1,25 mm Outer diameter tolerance core insulation ± 5 % Shore hardness wire insulation 70 ± 5 Shore D		
Freedom from ingredients (jacket) Outer-diameter (jacket) 4,8 mm Tolerance outer diameter (sheath) ± 5 % Material wire insulation Amount wires 5 Outer diameter insulation 1,25 mm Outer diameter tolerance core insulation Shore hardness wire insulation 70 ± 5 Shore D	Shore hardness jacket	
Tolerance outer diameter (sheath) ± 5 % Material wire insulation PP Amount wires 5 Outer diameter insulation 1,25 mm Outer diameter tolerance core insulation ± 5 % Shore hardness wire insulation 70 ± 5 Shore D	Freedom from ingredients (jacket)	
Material wire insulation PP Amount wires 5 Outer diameter insulation 1,25 mm Outer diameter tolerance core insulation ± 5 % Shore hardness wire insulation 70 ± 5 Shore D	Outer-diameter (jacket)	4,8 mm
Amount wires 5 Outer diameter insulation 1,25 mm Outer diameter tolerance core insulation ± 5 % Shore hardness wire insulation 70 ± 5 Shore D	Tolerance outer diameter (sheath)	± 5 %
Outer diameter insulation 1,25 mm Outer diameter tolerance core insulation ± 5 % Shore hardness wire insulation 70 ± 5 Shore D	Material wire insulation	PP
Outer diameter tolerance core insulation ± 5 % Shore hardness wire insulation 70 ± 5 Shore D	Amount wires	5
Shore hardness wire insulation 70 ± 5 Shore D	Outer diameter insulation	1,25 mm
	Outer diameter tolerance core insulation	± 5 %
Ingredient freeness wire insulation lead-free, cadmium-free, CFC-free, halogen-free, silicone-free	Shore hardness wire insulation	70 ± 5 Shore D
	Ingredient freeness wire insulation	lead-free, cadmium-free, CFC-free, halogen-free, silicone-free



stay connected

Amount strands (wire)	42
Diameter of single wires	0,1 mm
Conductor crosssection (wire)	0,34 mm ²
Material conductor wire	Stranded copper wire, bare
Conductor type (wire)	strand class 6
Traversing distance (C-track)	10 m @ 25 °C horizontal
Nominal voltage AC max.	300 V
Current load capacity (standard)	to DIN VDE 0298-4
Current load capacity min. wire	4,5 A
Electrical resistance line constant wire	57 Ω/km @ 20 °C
AC withstand voltage (wire - wire)	2,5 kV @ 60 s
Power frequency withstand voltage (wire - jacket)	2,5 kV @ 60 s
Min. operating temperature (static)	-40 °C
Max. operating temperature (fixed)	80 °C / 90 °C @ 10000 h Operation
Operating temperature min. (dynamic)	-25 °C
Operating temperature max. (dynamic)	80 °C / 90 °C @ 10000 h Operation
Flame resistance	UL 1581 § 1100 FT2 IEC 60332-2-2 UL 1581 § 1090
chemical resistance	Good, application-related testing
Gasoline resistance	Good, application-related testing
Oil resistance	DIN EN 60811-404 Good, application-related testing
Bending radius (fixed)	5 x Outer diameter
Bending radius (dynamic)	10 x Outer diameter
No. of bending cycles (C-track)	10 Mio. @ 25 °C
No. of torsion cycles	2 Mio.
Torsion speed	35 cycles/min
Torsion stress	± 180 °/m