

M12 Power female 0° L-cod. IDC

5-pol., 0,75 - 1,5mm², 5,8 - 13,5mm, shielded

M12 (female) 5-pole, L-coded Field-wireable **IDC** terminals 0.75...1.5 mm² Sealing range (cable Ø) 5.8...13.5 mm

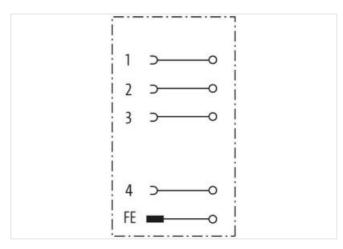
Plastic housings with good resistance against chemicals and oils.

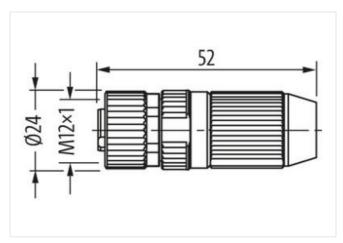
The resistance to aggressive media should be individually tested for your application. Further details on request.

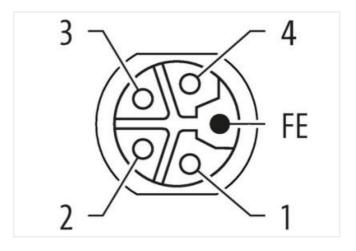
Link to Product

Illustration









Product may differ from Image

| Side 1 | |
|--------------------------|----------|
| Family construction form | M12P |
| Coding | L |
| Material contact | Copper |
| Commercial data | |
| ECLASS-6.0 | 27279221 |
| ECLASS-7.0 | 27440104 |
| ECLASS-8.0 | 27440104 |

The information in this Product-PDF has been compiled with the utmost care.

Liability for the correctness completeness and topicality of the information is restricted to gross negligence. Version: 2024-05-09



| ECLASS-9.0 | 27440102 | |
|---|--|--|
| ECLASS-10.1 | 27440102 | |
| ECLASS-11.1 | 27440102 | |
| ECLASS-12.0 | 27440116 | |
| ETIM-5.0 | EC001855 | |
| customs tariff number | 85366990 | |
| GTIN | 4048879682558 | |
| Packaging unit | 1 | |
| Electrical data Supply | | |
| Operating voltage DC max. | 63 V | |
| Current operating per contact max. | 12 A | |
| Installation | | |
| Connection cross section max. | 1,5 mm ² | |
| Installation Connection | | |
| Tightening torque | 0,6 Nm | |
| Mounting set | M12 x 1 | |
| Width across flats | SW17 | |
| Mating cycles min. | 500 | |
| Device protection Electrical | | |
| Degree of protection (EN IEC 60529) | IP65, IP67 | |
| Additional condition protection degree | inserted, screwed | |
| Mechanical data | | |
| Contour for corrugated hose | without | |
| Mechanical data Material data | | |
| Coating housing | Nickeled | |
| Coating contact | gold plated | |
| Material housing | Zinc die-casting | |
| Material contact carrier | PA | |
| Mechanical data Mounting data | | |
| Mounting method | inserted, screwed, Shaking protection | |
| Clamping range min. | 5,8 mm | |
| Clamping range max. | 13,5 mm | |
| Height | 53 mm | |
| Width | 25 mm | |
| Depth | 25 mm | |
| Environmental characteristics Climati | С | |
| Operating temperature min. | -40 °C | |
| Operating temperature max. | 85 °C | |
| Important installation notes | | |
| Note on strain relief | Protect the connectors by suitable measures from mechanical loads, e.g. by the usage of cable ties. | |
| Note on bending radius | Attention: Observe the permissible bending radii when laying cables, as the IP protection class can be | |
| Troto on bonding radius | endangered by excessive bending forces. | |