

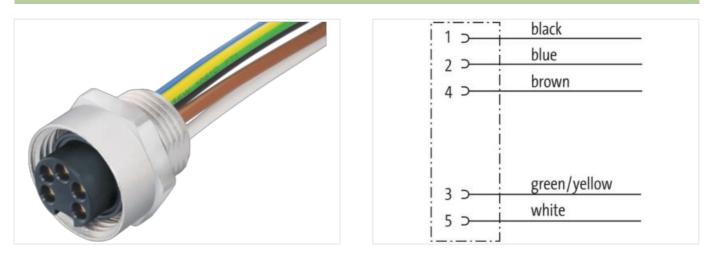
7/8" female recept. front

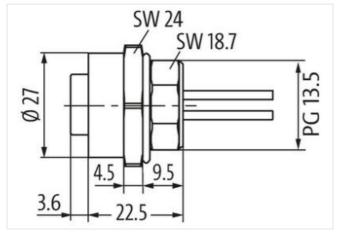
Wires 5x0.75 1,5m

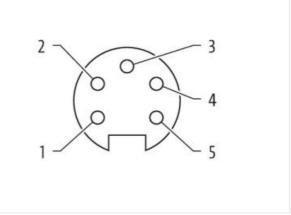
Flange female 7/8" (5-pole) with multi-strand wire

Link to Product

Illustration







Product may differ from Image

| Cable length | 1,5 m | |
|--------------------------|-------------|--|
| Side 1 | | |
| Tightening torque | 1,5 Nm | |
| Coating contact | gold plated | |
| Family construction form | 7/8" | |
| Thread | 7/8" | |
| Material contact | Brass | |
| Width across flats | SW24 | |
| Commercial data | | |
| ECLASS-6.0 | 27279218 | |

The information in this Product-PDF has been compiled with the utmost care. Liability for the correctness completeness and topicality of the information is restricted to gross negligence. Version: 2024-05-18

Murrelektronik Canada | 2840 Argentia Rd Unit #9 | L5N 8G4 Mississauga, ON | Fon +1 905-362-2211 | Fax +1 905-362-2101 | shop@murr.ca | shop.murr.ca



| ECLASS-6.1 | 27279220 |
|--|---|
| ECLASS-7.0 | 27440103 |
| ECLASS-8.0 | 27440103 |
| ECLASS-9.0 | 27440103 |
| ECLASS-10.1 | 27440103 |
| ECLASS-11.1 | 27440103 |
| ECLASS-12.0 | 27440103 |
| ETIM-5.0 | EC001855 |
| customs tariff number | 85444290 |
| GTIN | 4048879721837 |
| Packaging unit | 1 |
| Electrical data Supply | |
| | 600 V |
| Operating voltage AC max. | |
| Operating voltage DC max. | 600 V |
| Current operating per contact max. | 6 A |
| Device protection Electrical | |
| Degree of protection (EN IEC 60529) | IP68 |
| Additional condition protection degree | inserted, screwed |
| Rated surge voltage | 4 kV |
| Material group (IEC 60664-1) | III |
| Mechanical data Material data | |
| Coating housing | nickel plated |
| Material housing | Zinc die-casting |
| Mechanical data Mounting data | |
| Mounting method | inserted, screwed, Shaking protection |
| Environmental characteristics Climatic | |
| | -25 °C |
| Operating temperature min. Operating temperature max. | -25 °C |
| Additional condition temperature range | depending on cable quality |
| | |
| Important installation notes | |
| Note on strain relief | Protect the connectors by suitable measures from mechanical loads, e.g. by the usage of cable ties. |
| Note on bending radius | Attention: Observe the permissible bending radii when laying cables, as the IP protection class can be endangered by excessive bending forces. |
| Installation Cable | |
| Cable identification | 978 |
| wire arrangement | brown, white, blue, black, green-yellow |
| Material wire insulation | PVC |
| Amount wires | 5 |
| Outer diameter insulation | 3,1 mm |
| Outer diameter tolerance core insulation | ±5% |
| Conductor crosssection (wire) | 0,75 mm ² |
| Min. operating temperature (static) | -25 °C |
| Max. operating temperature (fixed) | 85 °C |
| Operating temperature min. (dynamic) | -10 °C |
| Operating temperature max. (dynamic) | 50 °C |
| | IEC 60332-2-2 UL 1581 § 1090 UL 1581 § 1100 FT2 |
| Flame resistance | |
| Flame resistance | |
| chemical resistance | Good, application-related testing |
| | |

The information in this Product-PDF has been compiled with the utmost care. Liability for the correctness completeness and topicality of the information is restricted to gross negligence. Version: 2024-05-18

Murrelektronik Canada | 2840 Argentia Rd Unit #9 | L5N 8G4 Mississauga, ON | Fon +1 905-362-2211 | Fax +1 905-362-2101 | shop@murr.ca | shop.murr.ca