

Adaptor M12 on rear A-cod. / MSUD valve plug C-8mm

3-pol.

Adapter

Form C (8 mm) - M12, connector at the rear

24 V AC ±20% / DC ±25%

LED and suppression

3-pole

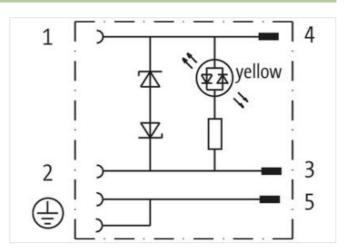
Plastic housings with good resistance against chemicals and oils.

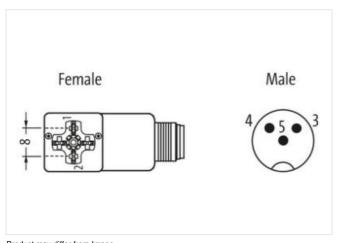
The resistance to aggressive media should be individually tested for your application. Further details on request.

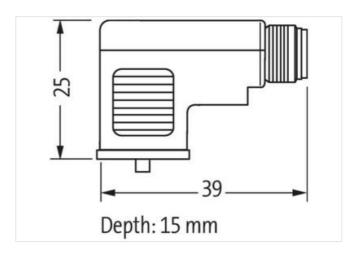
Link to Product

Illustration









Product may differ from Image



| Side 1 | | | |
|--------------------------|--------|--|--|
| Tightening torque | 0,4 Nm | | |
| Family construction form | MSUD | | |
| Side 2 | | | |



stay connected

| Tightening torque | 0,6 Nm | |
|------------------------------------------|-------------------------------------------------------------------------------------------------------------------------------------------------------|--|
| Family construction form | M12 | |
| Commercial data | | |
| ECLASS-6.0 | 27143423 | |
| ECLASS-6.1 | 27279221 | |
| ECLASS-7.0 | 27440104 | |
| ECLASS-8.0 | 27440104 | |
| ECLASS-9.0 | 27440106 | |
| ECLASS-10.1 | 27440106 | |
| ECLASS-11.1 | 27440106 | |
| ECLASS-12.0 | 27440106 | |
| ETIM-5.0 | EC001855 | |
| customs tariff number | 85366990 | |
| GTIN | 4048879348713 | |
| Packaging unit | 1 | |
| Electrical data Supply | | |
| Operating voltage AC | 24 V | |
| Operating voltage AC min. | 19,2 V | |
| Operating voltage AC max. | 28,8 V | |
| Operating voltage DC | 24 V | |
| Operating voltage DC min. | 18 V | |
| Operating voltage DC max. | 30 V | |
| Cut-off peak voltage max. | 55 V | |
| Current operating per contact max. | 4 A | |
| Current consumption max. | 15 mA | |
| Diagnostics | | |
| Status indication LED | yellow | |
| Installation Connection | | |
| Mounting set | M3 | |
| Installation Pin assignment | | |
| No. of poles | 2 + PE | |
| Device protection Electrical | | |
| Degree of protection (EN IEC 60529) | IP67 | |
| Additional condition protection degree | inserted, screwed | |
| Rated surge voltage | 0,8 kV | |
| Material group (IEC 60664-1) | I . | |
| Mechanical data Material data | | |
| Material housing | PBT | |
| Environmental characteristics Climatic | | |
| Operating temperature min. | -25 °C | |
| Operating temperature max. | -25 °C 85 °C | |
| | | |
| Important installation notes | | |
| Note on strain relief | Protect the connectors by suitable measures from mechanical loads, e.g. by the usage of cable ties. | |
| Note on bending radius | Attention: Observe the permissible bending radii when laying cables, as the IP protection class can be endangered by excessive bending forces. | |