

## M12 male 0° A-cod. / MSUD valve plug A-18mm

PUR 3x0.75 gy UL/CSA 2m

Form A (18 mm) – M12, male straight 24 V AC ±20% / DC ±25% LED and suppression Bridged PE A-coded

Further cable lengths on request.

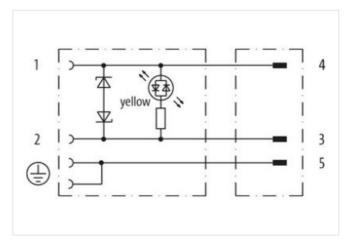
Plastic housings with good resistance against chemicals and oils.

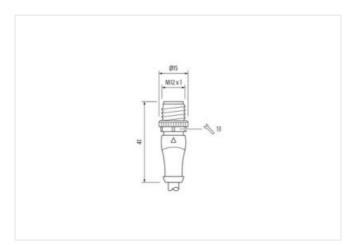
The resistance to aggressive media should be individually tested for your application. Further details on request.

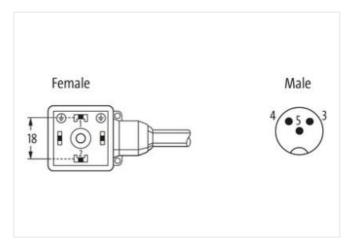
## **Link to Product**

## Illustration











stay connected



Product may differ from Image









| Cable length                              | 2 m           |
|---|---------------|
| Side 1                                    |               |
| Tightening torque                         | 0,4 Nm        |
| Family construction form                  | M12           |
| Thread                                    | M3            |
| suitable for corrugated tube (internal Ø) | 10 mm         |
| Material                                  | PUR           |
| Width across flats                        | SW13          |
| Degree of protection (EN IEC 60529)       | IP67          |
| Side 2                                    |               |
| Tightening torque                         | 0,6 Nm        |
| Thread                                    | M12 x 1       |
| Material                                  | PBT           |
| Degree of protection (EN IEC 60529)       | IP67          |
| Commercial data                           |               |
| ECLASS-6.0                                | 27279218      |
| ECLASS-7.0                                | 27279218      |
| ECLASS-8.0                                | 27279218      |
| ECLASS-9.0                                | 27060311      |
| ECLASS-10.1                               | 27060312      |
| ECLASS-11.1                               | 27060312      |
| ECLASS-12.0                               | 27060312      |
| ETIM-5.0                                  | EC001855      |
| customs tariff number                     | 85444290      |
| GTIN                                      | 4048879152563 |
| Packaging unit                            | 1             |
| Electrical data                           |               |
| Capacity CX                               | 20 ms         |
| Electrical data   Supply                  |               |
| Operating voltage AC                      | 24 V          |
| Operating voltage AC min.                 | 19,2 V        |
| Operating voltage AC max.                 | 28,8 V        |

The information in this Product-PDF has been compiled with the utmost care. Liability for the correctness completeness and topicality of the information is restricted to gross negligence. Version: 2024-05-18



stay connected

| Operating voltage DC  | 24 V  |
|---|---|
| Operating voltage DC min.   | 18 V  |
| Operating voltage DC max.   | 30 V  |
| Cut-off peak voltage max.   | 55 V  |
| Current operating per contact max.  | 4 A   |
| Current consumption max.  | 15 mA   |
| Diagnostics   |   |
| Status indication LED   | yellow  |
| Device protection   Electrical  | ,   |
| •   | inported paraulad   |
| Additional condition protection degree  | inserted, screwed   |
| Pollution Degree  | 3   |
| Rated surge voltage   | 0,8 kV  |
| Material group (IEC 60664-1)  | I   |
| Mechanical data   Material data   |   |
| Coating locking   | Nickeled  |
| Color housing   | black   |
| Material gasket   | PUR   |
| Material housing  | Plastic   |
| Locking material  | Zinc die-casting  |
| Mechanical data   Mounting data   |   |
| Mounting method   | inserted, screwed   |
| Environmental characteristics   Climatic  |   |
| Operating temperature min.  | -25 °C  |
| Operating temperature max.  | 85 °C   |
| Additional condition temperature range  | depending on cable quality  |
| Important installation notes  |   |
| Note on strain relief   | Protect the connectors by suitable measures from mechanical loads, e.g. by the usage of cable ties.   |
|   | Attention: Observe the permissible bending radii when laying cables, as the IP protection class can be  |
| Note on bending radius  | endangered by excessive bending forces.   |
| Installation   Cable  |   |
| Cable identification  | 226   |
|   | ==0   |
| Cable Type  | 2   |
| Cable Type Jacket Color   |   |
|   | 2   |
| Jacket Color  | 2<br>gray   |
| Jacket Color Type of Certificate  | 2<br>gray<br>cURus  |
| Jacket Color Type of Certificate Amount stranding   | gray cURus 1  |
| Jacket Color Type of Certificate Amount stranding Stranding   | gray cURus 1 3 wires twisted  |
| Jacket Color Type of Certificate Amount stranding Stranding wire arrangement  | gray cURus 1 3 wires twisted black 1, black 2, green-yellow   |
| Jacket Color Type of Certificate Amount stranding Stranding wire arrangement Cable weigth   | gray cURus 1 3 wires twisted black 1, black 2, green-yellow 55,33 g/m   |
| Jacket Color Type of Certificate Amount stranding Stranding wire arrangement Cable weigth Material jacket   | gray cURus  1 3 wires twisted black 1, black 2, green-yellow 55,33 g/m PUR  |
| Jacket Color Type of Certificate Amount stranding Stranding wire arrangement Cable weigth Material jacket Shore hardness jacket   | 2 gray cURus 1 3 wires twisted black 1, black 2, green-yellow 55,33 g/m PUR 85 ± 5 Shore A  |
| Jacket Color Type of Certificate Amount stranding Stranding wire arrangement Cable weigth Material jacket Shore hardness jacket Freedom from ingredients (jacket)   | gray cURus  1 3 wires twisted black 1, black 2, green-yellow 55,33 g/m PUR 85 ± 5 Shore A lead-free, cadmium-free, CFC-free, halogen-free, silicone-free  |
| Jacket Color Type of Certificate Amount stranding Stranding wire arrangement Cable weigth Material jacket Shore hardness jacket Freedom from ingredients (jacket) Outer-diameter (jacket)   | gray cURus  1 3 wires twisted black 1, black 2, green-yellow 55,33 g/m PUR  85 ± 5 Shore A lead-free, cadmium-free, CFC-free, halogen-free, silicone-free 5,9 mm                                  |
| Jacket Color Type of Certificate Amount stranding Stranding wire arrangement Cable weigth Material jacket Shore hardness jacket Freedom from ingredients (jacket) Outer-diameter (jacket) Tolerance outer diameter (sheath)   | gray cURus  1 3 wires twisted black 1, black 2, green-yellow 55,33 g/m PUR  85 ± 5 Shore A lead-free, cadmium-free, CFC-free, halogen-free 5,9 mm ± 5 %   |
| Jacket Color Type of Certificate Amount stranding Stranding wire arrangement Cable weigth Material jacket Shore hardness jacket Freedom from ingredients (jacket) Outer-diameter (jacket) Tolerance outer diameter (sheath) Material inner jacket   | gray cURus  1 3 wires twisted black 1, black 2, green-yellow 55,33 g/m PUR 85 ± 5 Shore A lead-free, cadmium-free, CFC-free, halogen-free, silicone-free 5,9 mm ± 5 % PVC                         |
| Jacket Color Type of Certificate Amount stranding Stranding wire arrangement Cable weigth Material jacket Shore hardness jacket Freedom from ingredients (jacket) Outer-diameter (jacket) Tolerance outer diameter (sheath) Material inner jacket Material wire insulation  | gray cURus  1 3 wires twisted black 1, black 2, green-yellow 55,33 g/m PUR 85 ± 5 Shore A lead-free, cadmium-free, CFC-free, halogen-free 5,9 mm ± 5 % PVC  |
| Jacket Color Type of Certificate Amount stranding Stranding wire arrangement Cable weigth Material jacket Shore hardness jacket Freedom from ingredients (jacket) Outer-diameter (jacket) Tolerance outer diameter (sheath) Material inner jacket Material wire insulation Amount wires   | gray cURus  1 3 wires twisted black 1, black 2, green-yellow 55,33 g/m PUR 85 ± 5 Shore A lead-free, cadmium-free, CFC-free, halogen-free, silicone-free 5,9 mm ± 5 % PVC PVC 3                   |
| Jacket Color Type of Certificate Amount stranding Stranding wire arrangement Cable weigth Material jacket Shore hardness jacket Freedom from ingredients (jacket) Outer-diameter (jacket) Tolerance outer diameter (sheath) Material inner jacket Material wire insulation Amount wires Outer diameter insulation   | gray cURus  1 3 wires twisted black 1, black 2, green-yellow 55,33 g/m PUR 85 ± 5 Shore A lead-free, cadmium-free, CFC-free, halogen-free, silicone-free 5,9 mm ± 5 % PVC PVC PVC 3 1,8 mm        |
| Jacket Color Type of Certificate Amount stranding Stranding wire arrangement Cable weigth Material jacket Shore hardness jacket Freedom from ingredients (jacket) Outer-diameter (jacket) Tolerance outer diameter (sheath) Material inner jacket Material wire insulation Amount wires Outer diameter insulation Outer diameter tolerance core insulation                                | gray cURus  1 3 wires twisted black 1, black 2, green-yellow 55,33 g/m PUR 85 ± 5 Shore A lead-free, cadmium-free, CFC-free, halogen-free, silicone-free 5,9 mm ± 5 % PVC PVC 3 1,8 mm ± 5 %      |
| Jacket Color Type of Certificate Amount stranding Stranding wire arrangement Cable weigth Material jacket Shore hardness jacket Freedom from ingredients (jacket) Outer-diameter (jacket) Tolerance outer diameter (sheath) Material inner jacket Material wire insulation Amount wires Outer diameter insulation Outer diameter tolerance core insulation Shore hardness wire insulation | 2 gray cURus 1 3 wires twisted black 1, black 2, green-yellow 55,33 g/m PUR 85 ± 5 Shore A lead-free, cadmium-free, CFC-free, halogen-free 5,9 mm ± 5 % PVC PVC PVC 3 1,8 mm ± 5 % 43 ± 5 Shore D |

The information in this Product-PDF has been compiled with the utmost care. Liability for the correctness completeness and topicality of the information is restricted to gross negligence. Version: 2024-05-18



## stay connected

| Conductor crosssection (wire)                     | 0,75 mm <sup>2</sup>                                 |
|---|--|
| Material conductor wire                           | Stranded copper wire, bare                           |
| Conductor type (wire)                             | strand class 6                                       |
| Nominal voltage AC max.                           | 300 V  |
| Current load capacity (standard)                  | to DIN VDE 0298-4                                    |
| Current load capacity min. wire                   | 12 A   |
| Electrical resistance line constant wire          | 26 Ω/km @ 20 °C                                      |
| AC withstand voltage (wire - wire)                | 2 kV @ 60 s  |
| Power frequency withstand voltage (wire - jacket) | 2 kV @ 60 s  |
| Min. operating temperature (static)               | -30 °C   |
| Max. operating temperature (fixed)                | 80 °C  |
| Operating temperature min. (dynamic)              | -5 ℃   |
| Operating temperature max. (dynamic)              | 80 °C  |
| UV resistance                                     | DIN EN ISO 4892-2 A                                  |
| Flame resistance                                  | IEC 60332-2-2   UL 1581 § 1090   UL 1581 § 1100 FT2  |
| chemical resistance                               | Good, application-related testing                    |
| Gasoline resistance                               | Good, application-related testing                    |
| Oil resistance                                    | DIN EN 60811-404   Good, application-related testing |
| Bending radius (fixed)                            | 10 x Outer diameter                                  |
| Bending radius (dynamic)                          | 15 x Outer diameter                                  |
| Travel speed (C-track)                            | 2 Mio. @ 25 °C                                       |