

Y-Distributor M12 male / M12 female 0° A-cod.

PUR 3x0.34 bk UL/CSA+drag ch. 0.3m

Y-connector M12 – M12, 4-pole Male straight – females straight bridged

Art-No. 7005 - M12 Lite - (plastic hexagonal screw) on request


Plastic housings with good resistance against chemicals and oils.

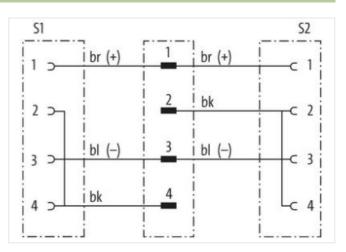
The resistance to aggressive media should be individually tested for your application. Further details on request.

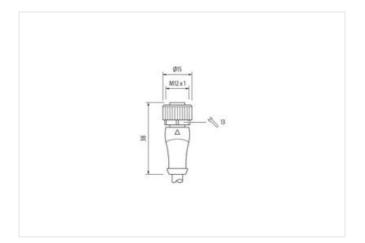
Further cable lengths on request.

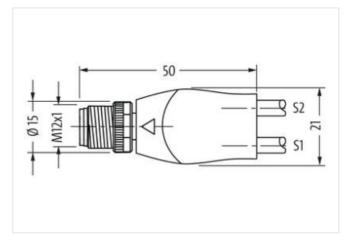
Link to Product

Illustration



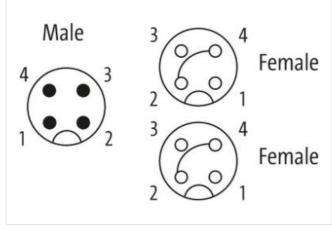








stay connected



Product may differ from Image





Side 1 Tightening torque 0,6 Nm Mounting method inserted, screwed Family construction form M12 Thread M12 x 1 suitable for corrugated tube (internal 0) 10 mm Coding A Material PUR Width across flats SW13 Degree of protection (EN IEC 60529) IP65, IP66K, IP67 Side 2 Injecting torque Mounting method inserted, screwed Family construction form M12 Thread M12 x 1 Coding A Material PUR Width across flats SW13 Degree of protection (EN IEC 60529) IP65, IP66K, IP67 Side 3 SW13 Degree of protection (EN IEC 60529) IP65, IP66K, IP67 Side 3 Family construction form M12 Coding A Coding A Coding A Coding A Coding A Col.ASS -0 27279218 </th <th>Cable length</th> <th>0,3 m</th>	Cable length	0,3 m
Mounting method Inserted, screwed	Side 1	
Family construction form M12 Thread M12 x 1 suitable for corrugated tube (internal Ø) 10 mm Coding A Material PUR Width across flats SW13 Degree of protection (EN IEC 60529) IP65, IP66K, IP67 Side 2 Tightening torque Mounting method inserted, screwed Family construction form M12 Thread M12 x 1 Coding A Material PUR Width across flats SW13 Degree of protection (EN IEC 60529) IP65, IP66K, IP67 Side 3 Family construction form M12 Coding A M12 Odd Coding A Family construction form M12 Coding A ECLASS-8.0 27279218 ECLASS-6.0 27279218 ECLASS-9.0 27060311 ECLASS-10.1 27060313 ECLASS-11.1	Tightening torque	0,6 Nm
Thread M12 x 1 suitable for corrugated tube (internal Ø) 10 mm Coding A Material PUR Width across flats SW13 Degree of protection (EN IEC 60529) IP65, IP66K, IP67 Side 2 Tightening torque 0,6 Nm Mounting method inserted, screwed Family construction form M12 Thread M12 x 1 Coding A Material PUR Width across flats SW13 Degree of protection (EN IEC 60529) IP65, IP66K, IP67 Side 3 Family construction form M12 Thread M12 x 1 Coding A Material PUR Width across flats SW13 Degree of protection (EN IEC 60529) IP65, IP66K, IP67 Side 3 Family construction form M12 Coding A Commercial data ECLASS-6.0 27279218 ECLASS-7.0 27279218 ECLASS-8.0 27279218 ECLASS-9.0 27060313 ECLASS-11.1 27060313 ECLASS-12.0 27060313	Mounting method	inserted, screwed
suitable for corrugated tube (internal Ø) 10 mm Coding A Material PUR Width across flats SW13 Degree of protection (EN IEC 60529) IP65, IP66K, IP67 Side 2 Tightening torque 0,6 Nm Mounting method inserted, screwed Family construction form M12 Thread M12 x 1 Coding A Material PUR Width across flats SW13 Degree of protection (EN IEC 60529) IP65, IP66K, IP67 Side 3 Side 3 Family construction form M12 Coding A Coding A Coding A Commercial data ECLASS-6.0 ECLASS-7.0 27279218 ECLASS-9.0 27060311 ECLASS-9.0 27060313 ECLASS-11.1 27060313 ECLASS-12.0 27060313	Family construction form	M12
Coding A Material PUR Width across flats SW13 Degree of protection (EN IEC 60529) IP65, IP66K, IP67 Side 2 Tightening torque Mounting method inserted, screwed Family construction form M12 Thread M12 x 1 Coding A Material PUR Width across flats SW13 Degree of protection (EN IEC 60529) IP65, IP66K, IP67 Side 3 Family construction form M12 Coding A Coding A A Coding A A Coding B Coding A Coding A<	Thread	M12 x 1
Material PUR Width across flats SW13 Degree of protection (EN IEC 60529) IP65, IP66K, IP67 Side 2 Tightening torque 0,6 Nm Mounting method inserted, screwed Family construction form M12 Thread M12 x 1 Coding A Material PUR Width across flats SW13 Degree of protection (EN IEC 60529) IP65, IP66K, IP67 Side 3 Family construction form M12 Coding A Coding A Coding A Coding A Coding A Coding BCLASS-6.0 27279218 ECLASS-7.0 27279218 ECLASS-9.0 27060311 ECLASS-10.1 27060313 ECLASS-11.1 27060313 ECLASS-12.0 27060313	suitable for corrugated tube (internal Ø)	10 mm
Width across flats SW13 Degree of protection (EN IEC 60529) IP65, IP66K, IP67 Side 2 Tightening torque 0,6 Nm Mounting method inserted, screwed Family construction form M12 Thread M12 x 1 Coding A Material PUR Width across flats SW13 Degree of protection (EN IEC 60529) IP65, IP66K, IP67 Side 3 Family construction form M12 Coding A Coding A Coding ECLASS-6.0 27279218 ECLASS-7.0 27279218 ECLASS-9.0 27060311 ECLASS-10.1 27060313 ECLASS-11.1 27060313 ECLASS-12.0 27060313	Coding	A
Degree of protection (EN IEC 60529) IP65, IP66K, IP67	Material	PUR
Side 2 Tightening torque 0,6 Nm Mounting method inserted, screwed Family construction form M12 Thread M12 x 1 Coding A Material PUR Width across flats SW13 Degree of protection (EN IEC 60529) IP65, IP66K, IP67 Side 3 Family construction form Family construction form M12 Coding A Commercial data ECLASS-6.0 ECLASS-7.0 27279218 ECLASS-8.0 27279218 ECLASS-9.0 27060311 ECLASS-11.1 27060313 ECLASS-12.0 27060313 ECLASS-12.0 27060313		
Tightening torque 0,6 Nm Mounting method inserted, screwed Family construction form M12 Thread M12 x 1 Coding A Material PUR Width across flats SW13 Degree of protection (EN IEC 60529) IP65, IP66K, IP67 Side 3 Family construction form M12 Coding A Commercial data ECLASS-6.0 27279218 ECLASS-7.0 27279218 ECLASS-9.0 27060313 ECLASS-11.1 27060313 ECLASS-12.0 27060313 ECLASS-12.0 27060313	Degree of protection (EN IEC 60529)	IP65, IP66K, IP67
Mounting method inserted, screwed Family construction form M12 Thread M12 x 1 Coding A Material PUR Width across flats SW13 Degree of protection (EN IEC 60529) IP65, IP66K, IP67 Side 3 Family construction form M12 Coding A Commercial data ECLASS-6.0 ECLASS-7.0 27279218 ECLASS-8.0 27279218 ECLASS-9.0 27060311 ECLASS-10.1 27060313 ECLASS-11.1 27060313 ECLASS-12.0 27060313	Side 2	
Family construction form M12 Thread M12 x 1 Coding A Material PUR Width across flats SW13 Degree of protection (EN IEC 60529) IP65, IP66K, IP67 Side 3 Family construction form M12 Coding A Commercial data ECLASS-6.0 27279218 ECLASS-7.0 27279218 ECLASS-9.0 27260311 ECLASS-10.1 27060313 ECLASS-11.1 27060313 ECLASS-12.0 27060313	Tightening torque	0,6 Nm
Thread M12 x 1 Coding A Material PUR Width across flats SW13 Degree of protection (EN IEC 60529) IP65, IP66K, IP67 Side 3 Family construction form M12 Coding A Commercial data ECLASS-6.0 27279218 ECLASS-7.0 27279218 ECLASS-8.0 27279218 ECLASS-9.0 27060311 ECLASS-10.1 27060313 ECLASS-11.1 27060313 ECLASS-12.0 27060313	Mounting method	inserted, screwed
Coding A Material PUR Width across flats SW13 Degree of protection (EN IEC 60529) IP65, IP66K, IP67 Side 3 Family construction form M12 Coding A Commercial data ECLASS-6.0 27279218 ECLASS-7.0 27279218 ECLASS-8.0 27279218 ECLASS-9.0 27060311 ECLASS-10.1 27060313 ECLASS-11.1 27060313 ECLASS-12.0 27060313	Family construction form	M12
Material PUR Width across flats SW13 Degree of protection (EN IEC 60529) IP65, IP66K, IP67 Side 3 Family construction form M12 Coding A Commercial data ECLASS-6.0 27279218 ECLASS-7.0 27279218 ECLASS-8.0 27279218 ECLASS-9.0 27060311 ECLASS-10.1 27060313 ECLASS-11.1 27060313 ECLASS-12.0 27060313	Thread	M12 x 1
Width across flats SW13 Degree of protection (EN IEC 60529) IP65, IP66K, IP67 Side 3 Family construction form M12 Coding A Commercial data ECLASS-6.0 27279218 ECLASS-7.0 27279218 ECLASS-8.0 27279218 ECLASS-9.0 27060311 ECLASS-10.1 27060313 ECLASS-11.1 27060313 ECLASS-12.0 27060313	Coding	A
Degree of protection (EN IEC 60529) IP65, IP66K, IP67 Side 3 Family construction form M12 Coding A Commercial data ECLASS-6.0 27279218 ECLASS-7.0 27279218 ECLASS-8.0 27279218 ECLASS-9.0 27060311 ECLASS-10.1 27060313 ECLASS-11.1 27060313 ECLASS-12.0 27060313		PUR
Side 3 Family construction form M12 Coding A Commercial data ECLASS-6.0 27279218 ECLASS-7.0 27279218 ECLASS-8.0 27279218 ECLASS-9.0 27060311 ECLASS-10.1 27060313 ECLASS-11.1 27060313 ECLASS-12.0 27060313		SW13
Family construction form M12 Coding A Commercial data ECLASS-6.0 27279218 ECLASS-7.0 27279218 ECLASS-8.0 27279218 ECLASS-9.0 27060311 ECLASS-10.1 27060313 ECLASS-11.1 27060313 ECLASS-12.0 27060313	Degree of protection (EN IEC 60529)	IP65, IP66K, IP67
Coding A Commercial data ECLASS-6.0 27279218 ECLASS-7.0 27279218 ECLASS-8.0 27279218 ECLASS-9.0 27060311 ECLASS-10.1 27060313 ECLASS-11.1 27060313 ECLASS-12.0 27060313	Side 3	
Commercial data ECLASS-6.0 27279218 ECLASS-7.0 27279218 ECLASS-8.0 27279218 ECLASS-9.0 27060311 ECLASS-10.1 27060313 ECLASS-11.1 27060313 ECLASS-12.0 27060313	Family construction form	M12
ECLASS-6.0 27279218 ECLASS-7.0 27279218 ECLASS-8.0 27279218 ECLASS-9.0 27060311 ECLASS-10.1 27060313 ECLASS-11.1 27060313 ECLASS-12.0 27060313	Coding	A
ECLASS-7.0 27279218 ECLASS-8.0 27279218 ECLASS-9.0 27060311 ECLASS-10.1 27060313 ECLASS-11.1 27060313 ECLASS-12.0 27060313	Commercial data	
ECLASS-8.0 27279218 ECLASS-9.0 27060311 ECLASS-10.1 27060313 ECLASS-11.1 27060313 ECLASS-12.0 27060313	ECLASS-6.0	27279218
ECLASS-9.0 27060311 ECLASS-10.1 27060313 ECLASS-11.1 27060313 ECLASS-12.0 27060313	ECLASS-7.0	27279218
ECLASS-10.1 27060313 ECLASS-11.1 27060313 ECLASS-12.0 27060313	ECLASS-8.0	27279218
ECLASS-11.1 27060313 ECLASS-12.0 27060313	ECLASS-9.0	27060311
ECLASS-12.0 27060313	ECLASS-10.1	27060313
	ECLASS-11.1	27060313
ETIM-5.0 EC001855	ECLASS-12.0	27060313
	ETIM-5.0	EC001855

The information in this Product-PDF has been compiled with the utmost care. Liability for the correctness completeness and topicality of the information is restricted to gross negligence. Version: 2024-05-17



stay connected

customs tariff number	85444290
GTIN	4048879156882
Packaging unit	1
Electrical data Supply	
,	
Operating voltage AC max.	250 V
Operating voltage DC max.	250 V
Operating voltage AC (UL-listed)	30 V
Operating voltage DC (UL-listed)	30 V
Current operating per contact max.	4 A
Installation Connection	
Mounting set	M12 x 1
Device protection Electrical	
Additional condition protection degree	inserted, screwed
Pollution Degree	3
Rated surge voltage	2,5 kV
Material group (IEC 60664-1)	I
Mechanical data Material data	
Coating locking	Nickeled
Coating of fitting	nickel plated
Material gasket	FKM
Locking material	Zinc die-casting
Material screw connection	Zinc die-casting
Mechanical data Mounting data	
Mounting method	inserted, screwed, Shaking protection
Environmental characteristics Climatic	
Operating temperature min.	-25 °C
Operating temperature max.	85 °C
Additional condition temperature range	depending on cable quality
Important installation notes	
Note on strain relief	Protect the connectors by suitable measures from mechanical loads, e.g. by the usage of cable ties.
Note on bending radius	Attention: Observe the permissible bending radii when laying cables, as the IP protection class can be endangered by excessive bending forces.
Conformity	
Product standard	DIN EN 61076-2-101 (M12)
Installation Cable	
Cable identification	633
Cable Type	3 block
Jacket Color	black
Type of Certificate	cURus 1
Amount stranding	
Stranding	3 wires twisted
wire arrangement Cable weigth	brown, black, blue 29,7 g/m
Material jacket	PUR
Shore hardness jacket	90 ± 5 Shore A
Freedom from ingredients (jacket)	lead-free, cadmium-free, CFC-free, halogen-free, silicone-free
Outer-diameter (jacket)	4,1 mm
Tolerance outer diameter (sheath)	±5%
Material wire insulation	PP
Amount wires	3
Outer diameter insulation	1,25 mm
Outor diameter insulation	1,20 11111

The information in this Product-PDF has been compiled with the utmost care. Liability for the correctness completeness and topicality of the information is restricted to gross negligence. Version: 2024-05-17

Torsion speed



Outer diameter tolerance core insulation	±5%
Shore hardness wire insulation	70 ± 5 Shore D
Ingredient freeness wire insulation	lead-free, cadmium-free, CFC-free, halogen-free, silicone-free
Amount strands (wire)	42
Diameter of single wires	0,1 mm
Conductor crosssection (wire)	0,34 mm ²
Material conductor wire	Stranded copper wire, bare
Conductor type (wire)	strand class 6
Traversing distance (C-track)	10 m @ 25 °C horizontal
Nominal voltage AC max.	300 V
Current load capacity (standard)	to DIN VDE 0298-4
Current load capacity min. wire	6 A
Electrical resistance line constant wire	57 Ω/km @ 20 °C
AC withstand voltage (wire - wire)	2,5 kV @ 60 s
Power frequency withstand voltage (wire - jacket)	2,5 kV @ 60 s
Min. operating temperature (static)	-40 °C
Max. operating temperature (fixed)	80 °C / 90 °C @ 10000 h Operation
Operating temperature min. (dynamic)	-25 °C
Operating temperature max. (dynamic)	80 °C / 90 °C @ 10000 h Operation
UV resistance	DIN EN ISO 4892-2 A
Flame resistance	UL 1581 § 1090 UL 1581 § 1100 FT2 IEC 60332-2-2
chemical resistance	Good, application-related testing
Gasoline resistance	Good, application-related testing
Oil resistance	Good, application-related testing DIN EN 60811-404
Bending radius (fixed)	5 x Outer diameter
Bending radius (dynamic)	10 x Outer diameter
Travel speed (C-track)	10 Mio. @ 25 °C
No. of torsion cycles	2 Mio.

35 cycles/min