

## MIRO TR 24VDC FK OPTO-COUPLER MODULE

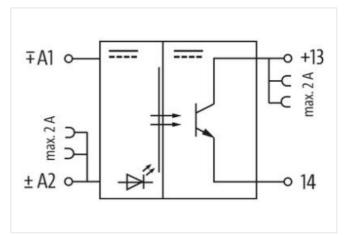
IN: 48 VDC - OUT: 48 VDC / 2 A

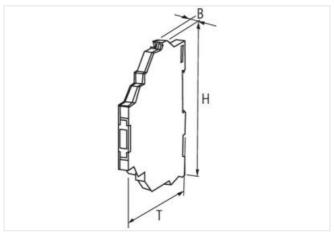
Transistor 2 A 24 V DC Spring clamp terminals

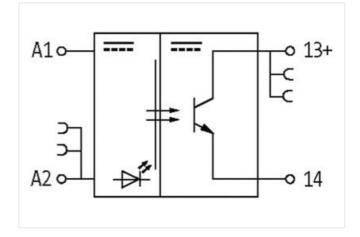
## **Link to Product**

## Illustration









Product may differ from Image









| Commercial data |          |  |
|-----------------|----------|--|
| ECLASS-6.0      | 27371601 |  |
| ECLASS-6.1      | 27371604 |  |
| ECLASS-7.0      | 27371604 |  |
| ECLASS-8.0      | 27371604 |  |
| ECLASS-9.0      | 27371604 |  |
| ECLASS-10.1     | 27371604 |  |
| -               |          |  |



stay connected

| ECLASS-11.1                           | 27371604                  |
|---------------------------------------|---------------------------|
| ECLASS-12.0                           | 27371604                  |
| ETIM-5.0                              | EC001504                  |
| customs tariff number                 | 85414900                  |
| GTIN                                  | 4048879021876             |
| Packaging unit                        | 1                         |
| Electrical data   Input               |                           |
| Input voltage OFF DC min.             | 0 V                       |
| Input voltage OFF DC max.             | 5 V                       |
| Input voltage DC min.                 | 10 V                      |
| Input voltage DC max.                 | 48 V                      |
| Current input DC                      | 7 mA                      |
| Electrical data   Output              |                           |
| Switch off delay max.                 | 5 ms                      |
| Switch on delay max.                  | 1 ms                      |
| Quiescent current OFF max.            | 0,01 mA                   |
| Switching frequency inductive max.    | 1 Hz                      |
| Switching frequency ohmic max.        | 10 Hz                     |
| Voltage switching DC min.             | 5 V                       |
| Switching voltage DC max.             | 48 V                      |
| Switching current min.                | 1 mA                      |
| Switching current max.                | 2 A                       |
| Voltage drop DC max.                  | 0,3 V                     |
| Diagnostics                           |                           |
| Status indication LED                 | yellow                    |
| Device protection   Electrical        | ,                         |
| Rated surge voltage                   | 2,5 kV                    |
| Device protection   Media             | 2,0 1.4                   |
|                                       | flame unterplant          |
| Flame resistance                      | flame retardant           |
| Mechanical data   Material data       |                           |
| Color housing                         | black                     |
| Material housing                      | Plastic                   |
| Mechanical data   Mounting data       |                           |
| Mounting method                       | geschnappt                |
| Suitable for mounting type            | mounting rail, (EN 60715) |
| Height                                | 78 mm                     |
| Width                                 | 6,2 mm                    |
| Depth                                 | 70 mm                     |
| Environmental characteristics   Clima | tic                       |
| Operating temperature min.            | -20 °C                    |
| Operating temperature max.            | 60 °C                     |
| Connection type 4                     |                           |
| Connection                            | Spring clamp terminals FK |
| Family construction form              | terminal                  |
| Gender                                | female                    |
| Color contact carrier                 | black                     |
| No. of poles                          | 1                         |
| PIN 1                                 | 13 +                      |
| Connection                            | Spring clamp terminals FK |
| Family construction form              | terminal                  |
| - amily construction form             | terringi                  |

The information in this Product-PDF has been compiled with the utmost care. Liability for the correctness completeness and topicality of the information is restricted to gross negligence. Version: 2024-05-12



| Gender                   | female                    |
|--------------------------|---------------------------|
| Color contact carrier    | black                     |
| No. of poles             | 1                         |
| PIN 1                    | 14                        |
| Connection               | Spring clamp terminals FK |
| Family construction form | terminal                  |
| Gender                   | female                    |
| Color contact carrier    | black                     |
| No. of poles             | 1                         |
| PIN 1                    | A 1                       |
| Connection               | Spring clamp terminals FK |
| Family construction form | terminal                  |
| Gender                   | female                    |
| Color contact carrier    | black                     |
| No. of poles             | 1                         |
| PIN 1                    | A 2                       |