

## Emergency-stop pushbutton with 2 positive opening contacts

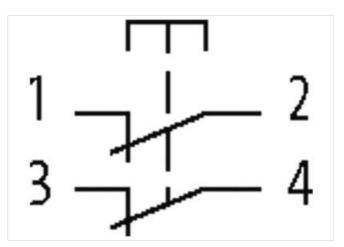
in a IP65 enclosure

E-Stop 72P 2NC M12(4) with M12 connection 4-pole **Emergency-Stop button** 2 NC (positively-opening) with protection shroud

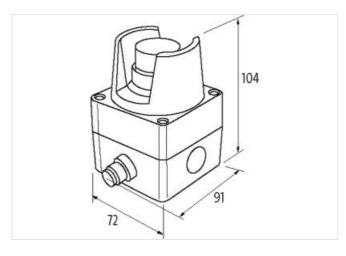
## **Link to Product**


## Illustration





Male PIN 1: N/C1 PIN 2: N/C1 PIN 3: N/C 2 PIN 4: N/C 2









Commercial data		
ECLASS-6.0	27371244	
ECLASS-6.1	27371244	
ECLASS-7.0	27371244	
ECLASS-8.0	27371244	

The information in this Product-PDF has been compiled with the utmost care.

Liability for the correctness completeness and topicality of the information is restricted to gross negligence. Version: 2024-05-17



stay connected

ECLASS-9.0	27371244
ECLASS-10.1	27371244
ECLASS-11.1	27371244
ECLASS-12.0	27371244
ETIM-5.0	EC002034
customs tariff number	85365080
GTIN	4048879594806
Packaging unit	1
Electrical data   Output	
Utilization category AC-15 (EN IEC 60947-5-1)	3 A @ 250 V
Utilization category DC-13 (EN IEC 60947-5-1)	
Switching current (AC-15)	30 A
Switching current (DC-13)	2,2 A
Device protection	
Condition lifetime	load-dependent, temperature dependent
Device protection   Electrical	
Degree of protection (EN IEC 60529)	IP65
Electrical lifetime	1000000 Cycles
Device protection   Mechanical	
Mechanical endurance	1000000 Cycles
Operating life B10d	250000 Cycles
Mechanical data	
Bounce time max.	9 ms
Mechanical data   Material data	
Material contact	AgNi
Mechanical data   Mounting data	
Mounting method	screwed
Height	104 mm
Width	72 mm
Depth	91 mm
Environmental characteristics   Climatic	
Operating temperature min.	-25 °C
Operating temperature max.	60 °C
Storage temperature min.	-25 °C
Storage temperature max.	85 °C
Technical Data   Reliability	
Lambda normally closed contact	20 %
Connection type 1	
Family construction form	M12
Gender	
	male
Color contact carrier	male black
Color contact carrier Coding	
	black
Coding	black A
Coding No. of poles	black A 4
Coding No. of poles PIN 1	black A 4 NC 1