

## RJ45 male 0° / RJ45 male 0° shielded

PUR 1x4xAWG22 shielded gn UL/CSA+drag ch. 5m

Art.No.: 7000-74301-6590500

Weight: 0.427 Country of origin: DE

Model designation: MSRAL0-RA-8p4c659\_5.0

Ethernet CAT5 Male straight – male straight RJ45 – RJ45, 4-pole shielded

Cable is approved for 600 V

Further cable lengths on request.

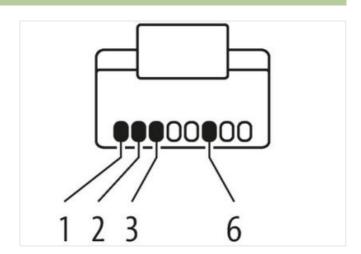
Plastic housings with good resistance against chemicals and oils.

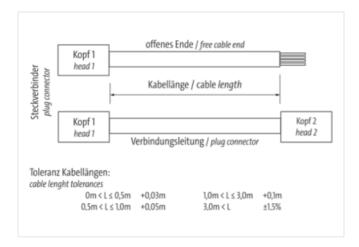
The resistance to aggressive media should be individually tested for your application. Further details on request.

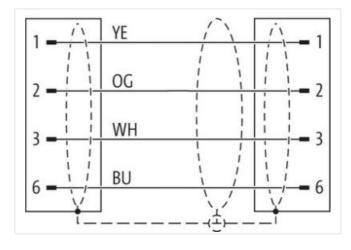
## **Link to Product**

## Illustration



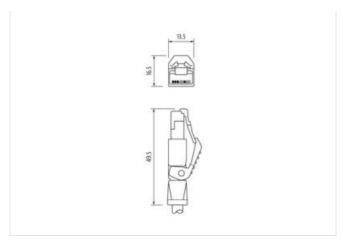








stay connected



Product may differ from Image















Cable length	5 m
Side 1	
Mounting method	pluggable
Family construction form	RJ45
Gender	male
Cable outlet	straight
Material	PUR
No. of poles	4
Degree of protection (EN IEC 60529)	IP20
Side 2	
Mounting method	pluggable
Family construction form	RJ45
Gender	male
Cable outlet	straight
Material	PUR
No. of poles	4
Degree of protection (EN IEC 60529)	IP20
Commercial data	
ECLASS-6.0	27061801
ECLASS-6.1	27060307
ECLASS-7.0	27060307
ECLASS-8.0	27060307
ECLASS-9.0	27060307
ECLASS-10.1	27060307
ECLASS-11.1	27060307
ECLASS-12.0	27060307
ETIM-5.0	EC002599
ETIM-6.0	EC002599
ETIM-7.0	EC002599
ETIM-8.0	EC002599
customs tariff number	85444210
customs tariff number	85444210
GTIN	4048879651196

The information in this Product-PDF has been compiled with the utmost care. Liability for the correctness completeness and topicality of the information is restricted to gross negligence. Version: 2025-05-11



stay connected

GTIN	4048879651196
Packaging unit	1
Packaging unit	1
Electrical data   Supply	
	20.14
Operating voltage DC max.  Current operating per contact max.	60 V 1,5 A
	1,5 A
Industrial communication	
Transfer parameters	CAT5, Class D (ISO/IEC 11801:2002), (EN 50173-1)
Data transmission rate max.	100 MBit/s
Industrial communication   Ethernet fun	ctionality
duplex	Full duplex
Device protection   Electrical	
Pollution Degree	3
Rated surge voltage	1 kV
Material group (IEC 60664-1)	I
Mechanical data	
Contour for corrugated hose	without
Mechanical data   Material data	
·	PA
Locking material	
Environmental characteristics   Climatic	
Operating temperature min.	-25 °C
Operating temperature max.	85 °C
Additional condition temperature range	depending on cable quality
Important installation notes	
Note on strain relief	Protect the connectors by suitable measures from mechanical loads, e.g. by the usage of cable ties.
Note on bending radius	<b>Attention:</b> Observe the permissible bending radii when laying cables, as the IP protection class can be endangered by excessive bending forces.
Conformity	
<b>Conformity</b> Product standard	according to IEC 60603-7 (RJ45)
•	according to IEC 60603-7 (RJ45)
Product standard  Installation   Cable	
Product standard	white, yellow, blue, orange
Product standard  Installation   Cable  wire arrangement	
Product standard  Installation   Cable  wire arrangement  Cable identification	white, yellow, blue, orange 659
Product standard  Installation   Cable wire arrangement  Cable identification  Jacket Color	white, yellow, blue, orange 659 green
Product standard  Installation   Cable wire arrangement Cable identification Jacket Color Type of Certificate	white, yellow, blue, orange 659 green cURus
Product standard  Installation   Cable  wire arrangement  Cable identification  Jacket Color  Type of Certificate  Amount stranding	white, yellow, blue, orange 659 green cURus
Product standard  Installation   Cable  wire arrangement  Cable identification  Jacket Color  Type of Certificate  Amount stranding  Stranding	white, yellow, blue, orange 659 green cURus 1 4 wires around Core filler twisted
Product standard  Installation   Cable  wire arrangement  Cable identification  Jacket Color  Type of Certificate  Amount stranding  Stranding  Cable shielding (type)  Cable shielding (coverage)  Banding	white, yellow, blue, orange 659 green cURus 1 4 wires around Core filler twisted copper braid, tinned
Product standard  Installation   Cable  wire arrangement  Cable identification  Jacket Color  Type of Certificate  Amount stranding  Stranding  Cable shielding (type)  Cable shielding (coverage)	white, yellow, blue, orange 659 green cURus 1 4 wires around Core filler twisted copper braid, tinned 85 % Fleece, Foil yes
Product standard  Installation   Cable  wire arrangement  Cable identification  Jacket Color  Type of Certificate  Amount stranding  Stranding  Cable shielding (type)  Cable shielding (coverage)  Banding  Filler  wire arrangement	white, yellow, blue, orange 659 green cURus 1 4 wires around Core filler twisted copper braid, tinned 85 % Fleece, Foil yes white, yellow, blue, orange
Product standard  Installation   Cable  wire arrangement  Cable identification  Jacket Color  Type of Certificate  Amount stranding  Stranding  Cable shielding (type)  Cable shielding (coverage)  Banding  Filler  wire arrangement  Cable weigth	white, yellow, blue, orange 659 green cURus 1 4 wires around Core filler twisted copper braid, tinned 85 % Fleece, Foil yes white, yellow, blue, orange 89,1 g/m
Product standard  Installation   Cable  wire arrangement  Cable identification  Jacket Color  Type of Certificate  Amount stranding  Stranding  Cable shielding (type)  Cable shielding (coverage)  Banding  Filler  wire arrangement  Cable weigth  Material jacket	white, yellow, blue, orange 659 green cURus 1 4 wires around Core filler twisted copper braid, tinned 85 % Fleece, Foil yes white, yellow, blue, orange 89,1 g/m PUR
Product standard  Installation   Cable  wire arrangement  Cable identification  Jacket Color  Type of Certificate  Amount stranding  Stranding  Cable shielding (type)  Cable shielding (coverage)  Banding  Filler  wire arrangement  Cable weigth  Material jacket  Shore hardness jacket	white, yellow, blue, orange 659 green cURus 1 4 wires around Core filler twisted copper braid, tinned 85 % Fleece, Foil yes white, yellow, blue, orange 89,1 g/m PUR 90 ± Shore A
Product standard  Installation   Cable  wire arrangement  Cable identification  Jacket Color  Type of Certificate  Amount stranding  Stranding  Cable shielding (type)  Cable shielding (coverage)  Banding  Filler  wire arrangement  Cable weigth  Material jacket  Shore hardness jacket  Freedom from ingredients (jacket)	white, yellow, blue, orange 659 green cURus 1 4 wires around Core filler twisted copper braid, tinned 85 % Fleece, Foil yes white, yellow, blue, orange 89,1 g/m PUR 90 ± Shore A lead-free, CFC-free, halogen-free
Product standard  Installation   Cable  wire arrangement  Cable identification  Jacket Color  Type of Certificate  Amount stranding  Stranding  Cable shielding (type)  Cable shielding (coverage)  Banding  Filler  wire arrangement  Cable weigth  Material jacket  Shore hardness jacket  Freedom from ingredients (jacket)  Outer-diameter (jacket)	white, yellow, blue, orange 659 green cURus 1 4 wires around Core filler twisted copper braid, tinned 85 % Fleece, Foil yes white, yellow, blue, orange 89,1 g/m PUR 90 ± Shore A lead-free, CFC-free, halogen-free 7,4 mm
Product standard  Installation   Cable  wire arrangement  Cable identification  Jacket Color  Type of Certificate  Amount stranding  Stranding  Cable shielding (type)  Cable shielding (coverage)  Banding  Filler  wire arrangement  Cable weigth  Material jacket  Shore hardness jacket  Freedom from ingredients (jacket)  Outer-diameter (jacket)  Tolerance outer diameter (sheath)	white, yellow, blue, orange 659 green cURus 1 4 wires around Core filler twisted copper braid, tinned 85 % Fleece, Foil yes white, yellow, blue, orange 89,1 g/m PUR 90 ± Shore A lead-free, CFC-free, halogen-free 7,4 mm ± 5 %
Product standard  Installation   Cable  wire arrangement  Cable identification  Jacket Color  Type of Certificate  Amount stranding  Stranding  Cable shielding (type)  Cable shielding (coverage)  Banding  Filler  wire arrangement  Cable weigth  Material jacket  Shore hardness jacket  Freedom from ingredients (jacket)  Outer-diameter (jacket)  Tolerance outer diameter (sheath)  Material inner jacket	white, yellow, blue, orange 659 green cURus 1 4 wires around Core filler twisted copper braid, tinned 85 % Fleece, Foil yes white, yellow, blue, orange 89,1 g/m PUR 90 ± Shore A lead-free, CFC-free, halogen-free 7,4 mm ± 5 % TPE-V
Product standard  Installation   Cable  wire arrangement  Cable identification  Jacket Color  Type of Certificate  Amount stranding  Stranding  Cable shielding (type)  Cable shielding (coverage)  Banding  Filler  wire arrangement  Cable weigth  Material jacket  Shore hardness jacket  Freedom from ingredients (jacket)  Outer-diameter (jacket)  Tolerance outer diameter (sheath)  Material inner jacket  Color (inner jacket)	white, yellow, blue, orange 659 green cURus 1 4 wires around Core filler twisted copper braid, tinned 85 % Fleece, Foil yes white, yellow, blue, orange 89,1 g/m PUR 90 ± Shore A lead-free, CFC-free, halogen-free 7,4 mm ± 5 % TPE-V white
Product standard  Installation   Cable  wire arrangement  Cable identification  Jacket Color  Type of Certificate  Amount stranding  Stranding  Cable shielding (type)  Cable shielding (coverage)  Banding  Filler  wire arrangement  Cable weigth  Material jacket  Shore hardness jacket  Freedom from ingredients (jacket)  Outer-diameter (jacket)  Tolerance outer diameter (sheath)  Material inner jacket	white, yellow, blue, orange 659 green cURus 1 4 wires around Core filler twisted copper braid, tinned 85 % Fleece, Foil yes white, yellow, blue, orange 89,1 g/m PUR 90 ± Shore A lead-free, CFC-free, halogen-free 7,4 mm ± 5 % TPE-V

The information in this Product-PDF has been compiled with the utmost care. Liability for the correctness completeness and topicality of the information is restricted to gross negligence. Version: 2025-05-11



Outer diameter insulation	1,4 mm
Outer diameter tolerance core insulation	±5%
Shore hardness wire insulation	65 Shore D
Ingredient freeness wire insulation	lead-free, CFC-free, halogen-free
Amount strands (wire)	7
Diameter of single wires	22 AWG
Conductor crosssection (wire)	22 AWG
Material conductor wire	Stranded copper wire, bare
Nominal voltage AC max.	60 V
Current load capacity (standard)	to DIN VDE 0298-4
Current load capacity min. wire	4,8 A
Characteristic impedance	100 Ω ± 15 %
Electrical resistance line constant wire	55 Ω/km @ 20 °C
AC withstand voltage (wire - wire)	2 kV @ 60 s
Electrical capacity line constant (wire - wire)	50000 pF/km
Power frequency withstand voltage (wire - jacket)	2 kV @ 60 s
AC withstand voltage (wire - shield)	2 kV @ 60 s
Isolation resistance	5000 MΩ × km
Min. operating temperature (static)	-40 °C
Max. operating temperature (fixed)	80 °C
Operating temperature min. (dynamic)	-30 °C
Operating temperature max. (dynamic)	70 °C
Flame resistance	UL 1581 § 1100 FT2   IEC 60332-2-2   UL 1581 § 1090
chemical resistance	Good, application-related testing
Gasoline resistance	Good, application-related testing
Oil resistance	DIN EN 60811-404   Good, application-related testing
Bending radius (fixed)	5 x Outer diameter
Bending radius (dynamic)	12 x Outer diameter
No. of bending cycles (C-track)	2 Mio.
Traversing distance (C-track)	5 m
Travel speed (C-track)	3,3 m/s